

# **Can 8 Wait? A Review of Police Use of Force Policies** in Florida Lara Japiassu, Justin Robert, Mariah Szekeres | Adam Rose Ph.D Student Dr. Tyler McCreary, Geog., FSU, Dr. Miltonette Craig, Crim., SHSU, Dr. April Jackson, UPP, UIC

#### **Abstract**

The project seeks to answer the question, *does the presence* of '8 Can't Wait' policies in law enforcement protocols decrease incidents of police use of force? This project conducts a systematic review of police use of force policies across different city and county police jurisdictions in Florida, collected via email and public records requests. It evaluates which jurisdictions have adopted the "8 Can't Wait" policy proposals, as well as an additional policy mandating the provision of emergency medical services in the event of physical harm. Once this systematic review is complete, an analysis will be done for possible statistical correlations between policies and reported incidents of police use of force, as well as any demographic trends in the areas where policies have been adopted.

#### Introduction

- Recent deaths of civilians by police officers have brought the use of force by law enforcement under increasing public debate.
- Consequently, there have been expanding conversations about acts seen as unjustifiable or excessive in interactions between officers and civilians, and an increasing demand for reform in police agencies' approach to the use of force (Ariel et al., 2015).
- In response to reform conversations, scholars have suggested reforms as effective ways to address these concerns. These include:
  - Requiring officers to use force continuums
  - Mandated reporting of the display of firearms
  - Requiring body-worn cameras
  - Implicit bias training
  - External review boards
  - Increased social interaction

(Craig & Blount-Hill, 2022; Wolfe et al., 2020; Worden et al., 2018; Wright & Headley, 2020; Hough et al., 2010; Jay et al, 2017).

- In 2016, the Campaign Zero movement conducted a survey of ninety-one police use of force policies from agencies in major US cities, and proposed a set of eight reform suggestions under the name of "8 Can't Wait" aiming to decrease police violence incidents in the United States through reforms to gaps found in designated areas.
- Little systematic, empirical research has contributed to policy discussions. Thus making further systematic policy review is imperative to addressing these public concerns.

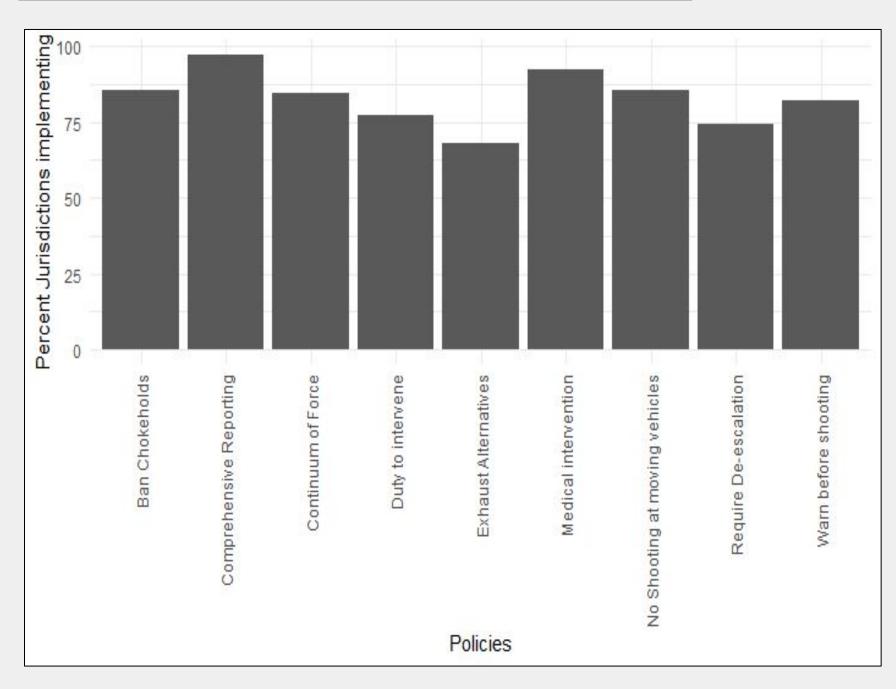
## **Methodology**

- 1. Contacted each law enforcement jurisdiction in the state of Florida, 339 total, and requesting their Use of Force or Response to Resistance Policy.
- 2. Collected policies were analyzed using Nvivo software for the "8 Can't Wait" items: (1) requiring de-escalation, (2) employing a use of force continuum, (3) banning the use of chokeholds and strangleholds, (4) providing a warning prior to shooting at a civilian, (5) banning shooting at moving vehicles, (6) requiring officers to exhaust all reasonable alternative means before resorting to deadly force, (7) establishing a duty to intervene and stop other officers from using excessive force, and (8) ensuring comprehensive reporting of each time force is used or threatened to be used. We also analyzed for an additional item, (9) medical intervention, which was not included in "8 Can't Wait."
- 3. Then, using Excel, we coded each policy on a 0-2 scale based on how present they were in each jurisdiction analysis. Each jurisdiction was analyzed by three individuals to establish intercoder reliability.
- 4. Maps were created using GIS software to demonstrate the presence of these policies overlaid with reported uses of force by law enforcement officers since July 2022. Such incidents were obtained by previous voluntary self-reporting by jurisdictions along with reports contained in the Washington Post's Police Shootings database and the Mapping Police Violence Database.
- 5. Both Poisson and negative binomial distribution models were used (Terrill & Paoline 2016) to determine any relationships between the presence of these policies and the number of previously reported use of force incidents.

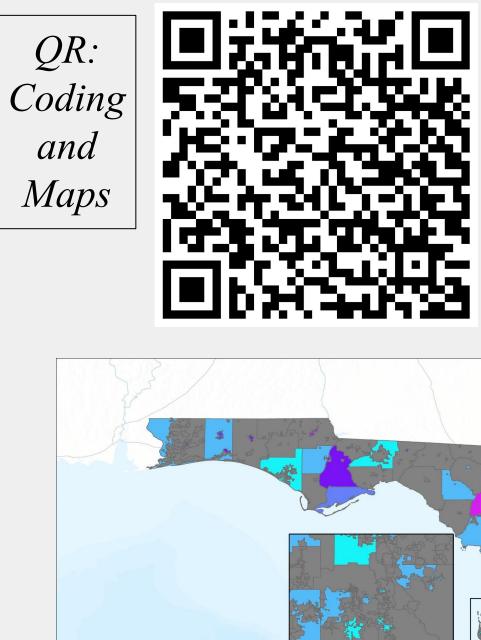
#### **Preliminary Results**

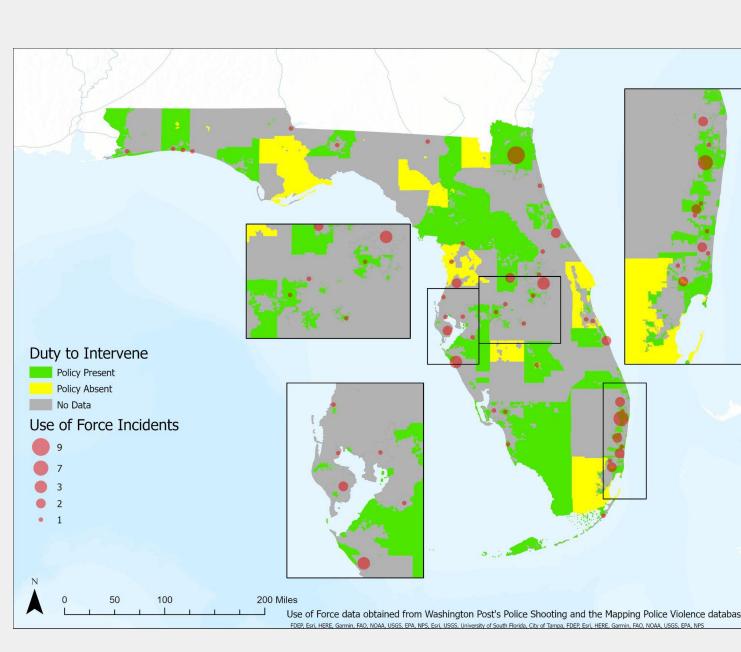
Currently, we have coded approximately 40% of the 339 jurisdictions. Figure 1 indicates the current percent implementation of these policies. Due to differences among our three coders, the percentage presence of the policies have been averaged.

Figure 1: Presence of Each Policy in Currently Coded Jurisdictions



The maps (Figure 2) demonstrate where the currently coded policies and incidents are located, providing a visualization of the relationship between the presence of policies and use of force incidents. Our preliminary statistical analysis based on our very small subset of the results thus far suggests that there are some relationships between policies and incidents, but we need to complete our coding to more definitively state these relationships.





Total Number of Policies Prese

0 50 100

Figure 2: Number of Use of Force Incidents reported by the Mapping Police Violence Project for law enforcement agencies in Florida and the presence or absence of certain policies

Exhaust Alternative Policy Presen Use of Force data obtained from Washington Post's Police Shooting and the Mapping Police Violence databas Use of Force data obtained from Washington Post's Police Shooting and the Mapping Police Violence data

Require De-escalation

Use of Force Incidents

Use of Force data obtained from Washington Post's Police Shooting and the Mapping Police Violence databas

Policy Present

No Data

Policy Absent

### **Discussion**

• As of this date, the current results provide a proof of concept for the completed research project. This serves as a continuation of previous research, but it will be at a larger scale with all of Florida's law enforcement jurisdictions included in its scope. Having a larger sample size has the advantage of allowing more robust statistical tests, and it will be able to more correctly identify patterns that the current research question is asking as well as other analyses beyond the initial question.

• Currently, with these preliminary results and maps, the relationship between the policies and the amount of reported incidents appears complicated. This indicates that simply changing policies may itself not be sufficient to reduce the amount of reported use of force incidents, and likely requires being complimented by other initiatives. However, this will need to be confirmed with statistical testing done with a larger sample as well as controlling for population size differences across jurisdictions.

• When the results of the full sample are finalized, we will be able to compare our results with Terrill & Paoline, who have used a similar methodology. Thus we can make temporal comparisons to better inform our conclusions.

## **Acknowledgements**

We would like to thank Dr. Tyler McCreary and Ph.D Student Adam Rose for allowing us to join their research study and for teaching us how to conduct a research study.

#### References

Ariel, B., Farrar, W., & Sutherland, A. (2015). The effect of police body-worn cameras on use of force and citizens' complaints against the police: A randomized controlled trial. Journal of Quantitative Criminology, 31, 509-535. https://doi.org/10.1007/s10940-014-9236-3

Craig, M.O., & Blount-Hill, K.-L. (Eds.). (2022). Justice and Legitimacy in Policing: Transforming the Institution (1st ed.). Routledge. https://doi.org/10.4324/9781003285267

Wolfe, R., Rojek, J., McLean, K., Alpert, G., & Sherman, L. (2020). Social interaction training to reduce police use of force. The Annals of the American Academy of Political and Social Science, 687(1), 124-145. https://doi.org/10.1177/0002716219887366

Worden, R., Bonner, H., & McLean, S. (2018). Procedural justice and citizen review of complaints against the police: Structure, outcomes, and complainants' subjective experiences. Police Quarterly, 21(1), 77-108. https://doi.org/10.1177/1098611117739812

Wright, J., & Headley, A. (2020). Police use of force interactions: Is race relevant or gender germane? The American Review of Public Administration, 50(8), 851-864. https://doi.org/10.1177/0275074020919908

Hough Sr., R., Tatum (2010). An examination of Florida policies on force continuums. Policing: An International Journal, 35(1), 39-54, DOI 10.1108/13639511211215441

"Mapping Police Violence." Mapping Police Violence, 30 Nov. 2022, https://mappingpoliceviolence.org/.

Terrill, W. and Paoline III, E.A., 2016. Police Use of Less Lethal Force: Does Administrative Policy Matter?. Justice Quarterly, 34(2): 193-216 DOI: 10.1080/07418825.2016.1147593.